SEATTLE METRO

market review

a quarterly report on single family residential real estate activity



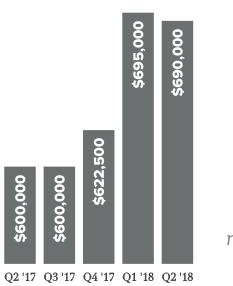
THEMARKETTALKS.COM

206.232.0446 | windermeremercerisland.com

Q2 SEATTLE quarter in review

WEST SEATTLE

median price





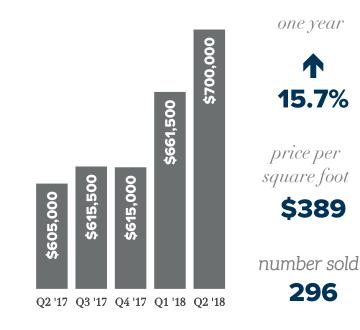
one year

price per square foot

\$411 number sold

457

SOUTH SEATTLE *median price*



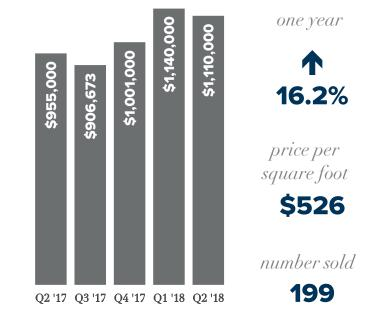
MADISON PARK & CAPITOL HILL

median price



QUEEN ANNE & MAGNOLIA

median price



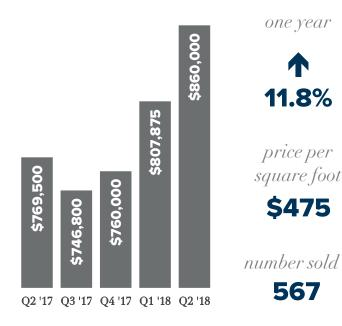
© Copyright 2011-2018 Windermere Real Estate/Mercer Island. Information and statistics derived from Northwest Multiple Listing Service.

Residential & Condo data for Seattle & the Eastside

Q2 SEATTLE quarter in review

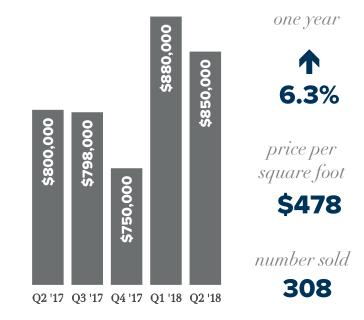
BALLARD & GREENLAKE

median price



NORTH SEATTLE

median price



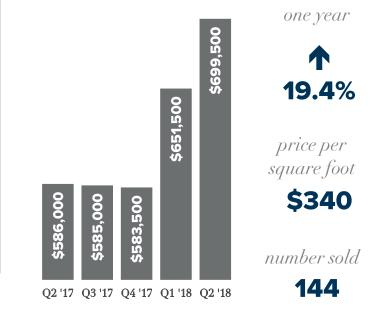
RICHMOND BEACH & SHORELINE

median price



LAKE FOREST PARK & KENMORE

median price



© Copyright 2011-2018 Windermere Real Estate/Mercer Island. Information and statistics derived from Northwest Multiple Listing Service.

Wait there's more! HOMES & STATS ONLINE



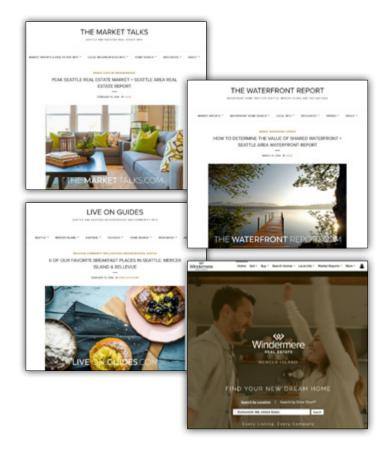
While having a historical perspective like this review is valuable, you may be looking for real-time information on today's real estate market. If so, your search is over!

We publish weekly reports to **TheMarketTalks.com**, providing a summary analysis of what's happening in 16 different micro-markets, including Mercer Island.

Interested in what's happening with waterfront properties? We are too! That's why we analyze waterfront sales each month and post results at **TheWaterfrontReport.com**.

Easily compare neighborhoods on *LiveOnGuides.com* with local info including maps, links and school data.

You can search for every property listed for sale-by any real estate company-on *WindermereMercerIsland.com*.



How have these latest market trends affected **your** home's value? Stay in the know—contact me any time for a complimentary home value analysis.



experienced. trusted. preferred



(206) 947-1737

donnacowles@windermere.com